Industries

Pharmaceutical

Food and Beverage

Biotechnology

Semiconductor

Water Treatment

Sanitary Type Electronic Flow Switches



SX Series

Ameritrol, Inc.
Instruments and Controls

Features

- No Moving Parts
- 316L Stainless Steel
- Temperatures to +350F
- Simple and Easy Field Calibration
- Explosion Proof Nema 4X Enclosure



SX-1005 with 1 1/2" Short Leg Tee

- Low Flow Rate Detection
- Sanitary Process Connections
- 3A Sanitary Design
- Field Programmable Relay Energization
- Special Ra Polish & Electropolishing



Optional Remote Mounted Electronics



SX-1005-1.0 with Instrument Tee

Specifications

Sensor Head

Material of 316L Stainless Steel Standard Option Electropolished to 15Ra Construction:

-50 to +350F (-46 to +177C) Standard Operating

Temperature:

Operating Vacuum to 2000 PSIG (207 Bar)

Pressure:

Response Time: From 3 Seconds

Repeatability: \pm 0.5% of Range at Constant Conditions

1 ½", 2" Tri-Clamp Cap Standard **Process** Connection: Option 3", 4" Tri-Clamp Cap

1.8", 1.0"; Option Customer Specified Probe Length:

Electronics

Housing: Powder Coated Explosion Proof,

Nema 4X, UL/CSÂ Rated to Class 1, Div. 1 & 2, Group B,C,D; Class II, Div. 1 & 2, Group E,F,G; Class III.

Option FM and Cenelec/ATEX

Temperature: -50 to +150F (-46 to +65C)

Power Input: 120 VAC, 50/60 Hz, 4 Watts;

Options: 24 VDC/VAC, 240VAC

Output: SPDT 3 Amps Resistive Standard

See page 4 for options

Electrical

Connection: 1" FNPT

Shipping

Weight: 5 lbs

Operation


The SX sanitary series flow switch has been designed to meet the most critical flow detection applications in the food, pharmaceutical, biotechnology, and water treatment industries. Quick disconnect tri-clamp caps are standard with special finishes for 3A applications and polished/ electropolished for biotechnology and pharmaceutical use.

The thermal dispersion principle of operation features no moving parts exposed to the process. The instrument operates by measuring a temperature differential between a heated and a reference temperature sensor (see figure 1). An extremely low power heating element is attached to a temperature sensor and a second temperature sensor is isolated from the heater to provide compensation for changing process temperature. The electronics measure the differential and can be adjusted to switch at any flow listed in the flow switch set-point range chart.

Extremely low flow rates such as .04 GPM in a 1" line can be detected with rangeability up to 300:1. These flow switches can be used in virtually all liquids, gases, and slurries.

The electronics are available with single or dual switch points. Temperature monitoring is also available with either a switch output or a linear 4-20 mA output.

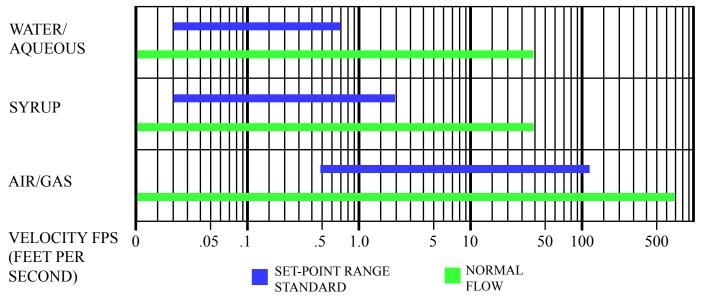
Relay outputs are standard and are offered with several different configurations and contact ratings. Remote mounting of the electronics is also available.



Temperature Differential = Temperature Sensor #1 Minus Temperature Sensor #2

Figure 1

Flow Switch Set-Point Range



Conversion Table

1/8"

5.65

42.19

1/4"

3.08

23.06

Volumetric (GPM or CFM) to Velocity (Feet per Second - FPS)

3/8"

1.68

12.57

1/2"

1.06

7.91

Pipe Size Liquid Multiplier Air Multiplier

Withhier														
Tube Size	1/2"	3/4"	1"	1.5"	2"	3"	4"	6"						
Liquid Multiplier	2.21	.884	.473	.200	.1086	.0476	.0265	.01162						
Air Multiplier	16.5	6.61	3.53	1.49	.812	.356	.198	.0869						

3/4"

.602

4.50

1"

.371

2.78

1.25"

.215

1.61

1.5"

.158

1.18

2" 2.5" 3" 4" 5" 6" 3.5" .096 .0434 .0325 .0252 .0160 .0111 .067 .502 .243 .716 .325 .188 .120 .083

Examples:

- 1) 100 CFM in 3" Tube = $100 \times .356 = 35.6 \text{ FPS}$
- 2) 10 GPM in 3" Tube = $10 \times .0476 = .476 \text{ FPS}$

Circuit Board Options

Standard Single Switch Point Electronics

- SPDT relay output with 3 or 10 amp contacts
- DPDT relay option with 3 or 10 amp contacts
- Wide selection of power inputs including 24 VAC or VDC, 120 VAC, or 240 VAC

This circuit board is the standard used in the SX series flow switches. The electronics offer constant current sensor excitation, precision signal amplification, and highly repeatable switching circuitry for reliable operation in even the most demanding applications.



Optional Dual Switch point Electronics

- Two separately adjustable switch points
- SPDT relay output for each set point with 3 or 10 amp contacts
- Power inputs include 24 VAC or VDC, 120 VAC, or 240 VAC

The optional dual switch point electronics provide two independently adjustable switch points that can be used to detect any two combinations of decreasing and/or increasing flow.



Single Switch Point Electronics with Additional Temperature Transmitter

- Temperature transmitter (3 wire 100 Ohm platinum RTD sensor) with loop powered 4-20 mA output
- SPDT relay output for flow switch with 3 or 10 amp contact rating
- Flow switch power inputs include 24 VAC or VDC, 120 VAC, or 240 VAC

This option provides the user with a highly reliable flow switch with an accurate temperature transmitter. The temperature transmitter provides a industry standard linearized 4-20 mA signal. The temperature output is loop powered and can operate from 8-36 VDC.



Single Switch Point Electronics with Additional Temperature Switch

- Temperature switch point available from -50F to +350F
- SPDT relay output for flow and temperature with 3 or 10 amp contact rating
- Customer specified power inputs include 24 VAC or VDC, 120 VAC, or 240 VAC

This optional circuit board monitors two process variables, flow and temperature, with one instrument. Cost savings are realized by the user since the instrument has only one process connection and one conduit run. Applications include monitoring cooling water and all other applications shown on page 5 of this brochure.



Optional Calibrator

Flow Switch Calibrator Model MC-5

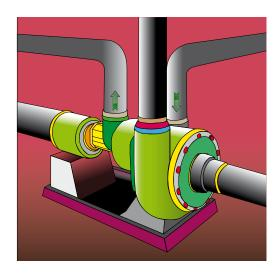
- Displays mV output which is proportional to flow
- Induces signal to electronics for setting specified switch point
- Allows periodic switch point verification

This tool is not needed for a vast majority of users. It is useful when a user has large quantity of units and requires periodic verification of switch point calibrations.

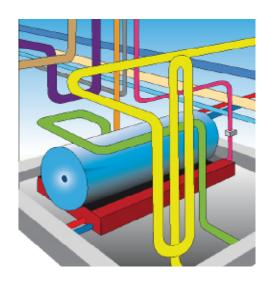
This easy to use hand held, self powered instrument can be used in conjunction with all single or dual switch point circuit boards. By simply plugging this instrument into the circuit board, the user can interrogate all functions of the flow switch.



Flow Switch Applications



- Suitable for CIP systems
- Pump Protection: Automatic shut down on low or no flow
- Control Rooms: Verifies flow when fans, pumps or valves are energized
- Reliably used in extremely viscous fluids
- Electropolished sensors available
- Relief Valve/Rupture Disks: Alarms on flow or leakage of safety relief valves or rupture disks
- Spray Nozzles: Detects nozzle blockage in coating applications
- Purge Air: Detects loss of flow for process or plant safety
- Chiller Lines: Automatic shut down of chillers on low or no flow
- Heater Burnout Prevention: Heater shutdown on loss of flow to prevent overheating of elements
- Drain Line Sensor: Capable of detecting flow in partially filled lines
- Deionized/ Ultrapure Water Flow Sensor
- Agitation Monitor: Positive indication of agitation in tanks



PART NUMBER/ ORDER ENTRY SPECIFICATION

SX SERIES SANITARY FLOW SWITCH

OPTIONS - NO ENTRY REQUIRED FOR BOXES WITH X

	SX-					-																			
PROCES CONNE		T										•		•			•								
	1 ½" Tri-Clamp Cap	1	0	0	5	1 ¹	INSERTION LENGTH						ADDITIONAL TEMPERATURE SWITCH [™]												
	2" Tri-Clamp Cap	2	0	0	5	1	• 1.8" STANDARD X					• SPD	T 3 A	AМ	P RE	ESIST	TIV	VE				Т	1		
	3" Tri-Clamp Cap	3	0	0	5		• 1.0" OF	TION	NAL		1 .	. 0		• SPD	T 10	AN	ИP R	ESIS	STI	IVI	E			Т	2
	4" Tri-Clamp Cap								ADDI	TION	NA.	L TE	MPE	ER	AT	URI	E TRA	NSM	ITTE	R ^①					
	LENGTH IN INCHES POWER INPUT							1	MEASURED TEMPERATURE RANGE T T T																
							• 117 VAC (90-132VAC) X					• FAHRENHEIT (F) OR CELSIUS (C)													
							• 24 VDC or VAC (+/- 10%) D				7	SENSOR HEAD MATERIAL													
							• 200-240 VAC A				\	• 316L STAINLESS STEEL X													
							PROCESS TEMPERATURE					HOUSINGS													
							• -50F TO +350F X					• UL/CSA APPROVED XP/NEMA 4X											Х		
							LOCAL ELECTRONICS X				ζ.	• FM	APPF	RO	VED	XP/	/NE	EM	A 42	X			P		
							REMOTE ELECTRONICS R					• CENELEC/ATEX APPROVED XP/NEMA 4X Q													
							• CABLE TYPE PVC (200F) H • CABLE TEFLON (500F) I			I	STAI	NLE	SS	STE	ELI	TA	G					Т			
										╛	MILI	LIVO	LI	OU	TPU	JT	_				m	V			
							• CABLI	E LEN	NGTH	I FT.			╛	Speci	al Ele	ect	ropo	lishi	ng		(15 I	Ra)		Е	P
							RELAY	OUT	PUTS	S											•				
							• SPDT 3	AMI	PRES	ISTIVI		T_{λ}		Note	0 (Onl	lv oı	ne o	of t	the	ese				

• SPDT 10 AMP RESISTIVE • DPDT 3 AMP RESISTIVE

• DPDT 10 AMP RESISTIVE^①

N

DUAL SWITCH POINTS¹

• SPDT 3 AMP RESISTIVE

• SPDT 10 AMP RESISTIVE

options can be selected.

Example: SX-1005 SX Series flow switch with 1 ½" triclamp cap process connection, 1.8" insertion length, 117 VAC power input, -50 to +350 F process temperature, single switch point with SPDT 3 amp contact rating, UL/CSA approved explosion proof (XP)/ NEMA 4X housing.

Example: SX-2005-DJTT0-100CEP SX Series flow switch with 2" tri-clamp

cap process connection, 1.8" insertion length, 24 VDC or VAC power input, -50 to +350F process temperature, single switch point with SPDT 10 amp contact rating, additional temperature transmitter with range 0 to 100C, UL/CSA approved explosion proof (XP)/NEMA 4X housing, 316L stainless steel sensor head, with all wetted parts electropolished.

Ameritrol, Inc.

1185L Park Center Drive Vista CA 92081 760-727-7273 Phone 760-727-7151 Fax

1-800-910-6689

Visit our website at www.ameritrol.com